Find out more: siemens.com/hmi

Machine-based visualization with SIMATIC HMI

- Efficient in engineering
- Innovative in design and operation
- Brilliant HMI operator devices
- Protection with certainty
- Rapid commissioning
- Openness with PC-based

SIMATIC HMI – All info!



Follow us on: www.twitter.com/siemensindustry www.youtube.com/siemens

Published by Siemens AG 2017

Digital Factory 90475 Nuremberg Germany

Article No.: DFFA-B10135-02-7600 Printed in Germany Dispo 06333 D&M/XXXX WS 11173.0

Subject to changes and errors. The information given in this document only contains general descriptions and/or performance features which may not always specifically reflect those described, or which may undergo modification in the course of further development of the products. The requested performance features are binding only when they are expressly agreed upon in the concluded contract.



SIEMENS

Ingenuity for life



Engineered with TIA Portal

Machine-level visualization with SIMATIC HMI

Efficient to a new level

siemens.com/hmi

New standards for productivity – for a sustainable competitive advantage

Efficient engineering – the basis for innovation The Swiss company Solinaut provides engineering services and software development for automation solutions. In cooperation with Siemens and by using the TIA Portal (Totally Integrated Automation) the system integrator provided the company valuable benefits.

Programmers save a great deal of time in the development. For example, several parameters can be created in a single step when engineering in the TIA Portal and blocks can be saved in libraries. In this way, Solinaut can concentrate on the important aspects of clear and intuitive visualization in an automation solution.

The results are tailor-made solutions to meet the needs of end users. For one such company, the Altendorf cheese dairy, it has more than paid for itself.

"Overall, we saved a lot of time in development and became even more flexible in terms of engineering."



Feast for the eyes – just like the cheese Companies such as the Altendorf cheese dairy depend on automation due to the increasing global competition. One factor in this regard is to consistently make full use of the potential for optimization over the complete life cycle of a machine or plant. Specifically, this means less consumption of resources in production and to provide an operation intuitive enough that staff can concentrate on the quality of products.

This is why system integrator Solinaut developed a customized visualization concept for the Altendorf cheese dairy with decisive advantages:

- Enormously simplified process control for employees, including special panel screens with flowcharts
- Quick access to functions through slide-in and pop-up windows
- More control and easy maintenance with remote access

This investment in automation has already paid off. The time spent in daily production has practically been cut in half. The dairy now uses significantly less energy and water. Owner Erich Keller can look positively into the future.

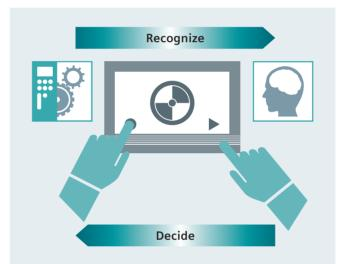
Find out more: siemens.com/hmi-video-solinaut

Find out more: siemens.com/hmi-video-altendorf

SIMATIC HMI - the sm@rt interface

HMI solutions are the only interface between man and machine. Optimal interaction between the two makes a valuable contribution in the following ways:

- Productivity means competitiveness
- Efficiency means cost savings
- Usability means time savings





Added value = More value!



Efficient engineering

Create your visualization faster and more easily than ever before!



Innovative design and operation

Make visualizing the calling card for vour machine!



Brilliant HMI devices

Use the right HMI device for your application!



Safe and secure

Protect your investment, your know-how and ensure reliable operation!



Commissioning in the fast lane

Waste no time with testing and servicing!



Openness with PC-based

You and your applications remain flexible and independent!

SIMATIC HMI

Efficiency in machine-level operator control and monitoring

Equipment for monitoring and operator control is needed wherever people have to work with machinery and plants performing tasks A to Z. It is not difficult to find the right device for the specific task. The challenge is to find a solution that is future-proof and flexible, that can be integrated into higher-level networks, and that can also meet the ever-increasing demands for transparency and data provision.

SIMATIC HMI Panels have proven their value in many different applications in all industrial sectors over many years. The range of the systems in use is just as wide as that of the applications and technologies in the respective plants.

SIMATIC HMI Software in the TIA Portal -

From machine-level visualization all the way to the high-performance SCADA system, SIMATIC WinCC in the TIA Portal and its efficient tools covers the entire engineering and visualization software spectrum integrated across all performance classes!

SIMATIC WinCC Basic – the engineering software for simple solutions, optimized for control of the Basic Panels.

Advanced HMI Panel-based

SIMATIC WinCC Comfort – the software for complex solutions with all HMI Panels.

Advanced HMI PC-based:

SIMATIC WinCC Advanced – engineering and runtime software for simple single-user systems, especially on the machine level.

SCADA:

SIMATIC WinCC Professional – engineering and runtime software for comprehensive multi-user systems and SCADA solutions in small and medium-sized plants.

Find out more: siemens.com/wincc



Panel-based

Low

For entry-level

HMI devices with excellent price-performance ratio for simple visualization tasks

Basic HMI is recommended for simple applications with a

limited quantity scale and where the price-performance

ratio is important in addition to a fast and intuitive opera-

tion. The devices offer a brilliant display quality and high-

power visualization. This significantly facilitates the opera-

turnkey and flexible solutions, you also save valuable time

tion even of simple machines and equipment. Through

Advanced HMI



Panel-based

High-perform ance HMI devices with high convenience for demanding visualization tasks



PC-based

High-performance HMI devices for data-intensive and complex visualization tasks

High

Application complexity & system performance

For higher demands

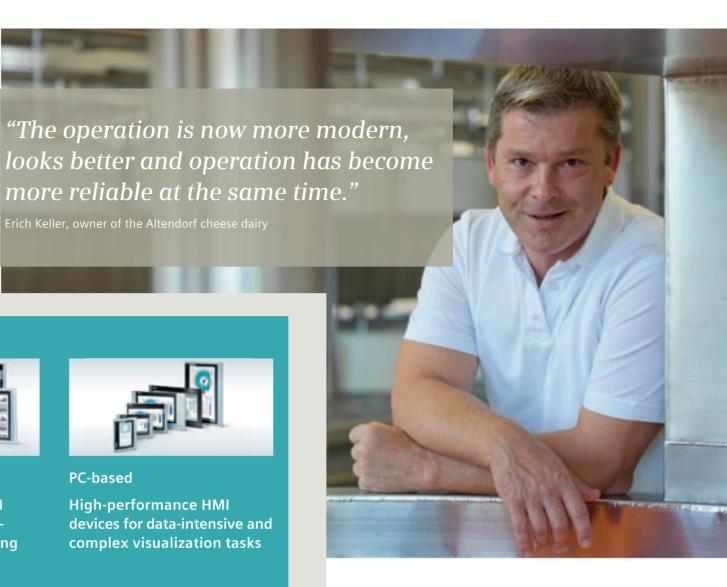
If you are looking for a panel-based solution for more demanding applications with larger quantity scales, make a decision for Advanced HMI.

The user benefits from excellent functionality and a wide range of devices and applications, with key or touch operation. Both stationary and mobile solutions are available.

Find out more: siemens.com/basic-hmi

during installation and engineering.

Find out more: siemens.com/advanced-hmi-panel



For very high-end solutions

If production places particularly high demands on the quantity and type of information that must be processed and documented, a PC-based system is recommended. It offers the appropriate options for sufficient storage space, processing power, and data connectivity.

The user can either opt for a centralized solution, in which the visualization and PC are a single unit, or for a decentralized solution with an industrial monitor as a thin client.

More on SCADA systems at: siemens.com/advanced-hmi-pc



SIMATIC Basic HMI

Economic realization of simple HMI tasks

SIMATIC HMI Key Panels

You can use the SIMATIC HMI KP8 / KP8F and KP32F key panels to quickly realize operator panels. Since they are prefabricated and ready for installation, you will save a lot of time and money setting them up.

A smart alternative to long-travel keys:

- Flexible installation and direct installation in the control cabinet (IP65)
- Buttons with LED backlighting (5 colors)
- Connection via PROFINET with integrated switch
 Digital I/Os for connecting key switches or lamps, for example
- Integrated safety functionality; fail-safe transmission of safety-related signals via PROFIsafe

SIMATIC HMI Basic Panels

Basic Panels are made for the cost-effective implementation of simple visualization tasks on the machine level. Their basic features and functionality as well as the especially attractive price make them perfect entry-level devices.

Beauty is simplicity:

- High-resolution, dimmable widescreen displays from 4" to 12" with 64,000 colors (also configurable for portrait format)
- Combined operation via touch screen and freely configurable keys
- USB connection for project transfer, data archiving, keyboard, mouse, etc.
- PROFIBUS or PROFINET versions for process communication

Your advantages at a glance

- Highest usability through innovative graphical user interface
- Fast start-up and archivable data recording
 Perfect interaction with the S7-1200
- basic controller

Find out more: siemens.com/basic-panels-2nd

Did you know?

To start smart and save money, we offer starter kits in conjunction with one of our basic controllers – SIMATIC S7-1200 or LOGO!



Find out more: siemens.com/basic-panels-starter-kits

Devices for special requirements



For simple automation tasks under extreme environmental conditions, special hardened SIPLUS versions are available offering increased operational reliability.

The standard for extreme conditions:

- Corrosive gas resistance to chemical, biological and mechanically active substances and salt mist
- 100% dewing and ice formation allowed
- Extended temperature range (-40 to +70 °C)
- Installation altitudes of -1,000 to +5,000 meters

Your advantages at a glance

- Continuous operation even in rough conditions
- Reduced production downtime and performance degradation
- High degree of investment security

Find out more: siemens.com/siplus-extreme

Your advantages at a glance

- Up to 60% less overhead for wiring and installation
- Direct connection of an emergency stop button or other fail-safe signals possible
- Easy integration into the automation solution

Find out more: siemens.com/key-panels

"In our company where, in effect, a single person does all the engineering, we notice the excellent support provided by the TIA Portal."

(Markus Achermann, Managing Director of AC Schwimmbadtechnik)

The company, based in Hochdorf near Lucerne Switzerland, designs and builds exclusive swimming pools and jacuzzis. Their customers are private clients, architects, as well as operators of hotels or campsites.

AC Schwimmbadtechnik is using a new operating concept to simplify the control and water treatment of private swimming pools with the aid of S7-1200 controllers and Basic Panels.

The Basic package replaces the previous solution that had several LEDs and push buttons, so now there is only one panel for all messages and information. This allows even non-specialists or private users to operate their water treatment very easily and to instantly know what to do.

Such an integrated solution offered many advantages for AC Schwimmbadtechnik as well. A relatively small company often lacks the resources to have in-house know-how for a variety of systems. Standard software significantly reduces the work involved.



Find out more: siemens.com/hmi-reference-ac



SIMATIC Advanced HMI

Realization of demanding, complex HMI tasks with a high level of convenience

SIMATIC HMI Comfort Panels

SIMATIC HMI Comfort Panels are designed for implementation of high-performance visualization applications on the machine-level. High performance, functionality and numerous integrated interfaces offer the greatest convenience in high-end applications.

Convenience without compromise:

- Brilliant, stepless dimmable widescreen displays from 4" to 22" with 16 million colors (configurable for portrait format)
- Touch or key operation and viewing angles of up to 170°
- Integrated system card for automatic backups
- Power management on the machine, even with PROFlenergy
- Perfect interaction with the advanced controller SIMATIC \$7-1500

Your advantages at a glance

- Wide range of products, continuously scalable
- Flexibility thanks as standard functionality (including VB scripts and various viewers for system documentation and websites)
- Maximum data security, also in case of service

Find out more: siemens.com/comfort-panels

SIMATIC HMI Mobile Panels

Take power and safety directly in your hands. When it comes to high-end mobile applications, opt for mobile panels. These are also for fail-safe machines and widely distributed plants.

Safe and secure:

- Brilliant, stepless dimmable widescreen displays with $4^{\prime\prime}$, $7^{\prime\prime}$ or $9^{\prime\prime}$ and 16 million colors
- Location identification via terminal box
- Comprehensive, integrated solutions with Safety Integrated
- Flexible evaluation of the safety switch elements, for example, via fail-safe S7 controllers
- Unique illuminated emergency stop button with PROFIsafe

Your advantages at a glance

- Highly ergonomic, combined with industrial design
- Space-saving and flexible in connection and installation
- Unique integration in safety applications

Find out more: siemens.com/mobile-panels

Did you know?

To start smart and save money, we offer starter kits with Comfort Panel, SIMATIC WinCC Comfort and accessories!



Find out more: siemens.com/comfort-panels-starter-kits

Devices for special requirements



Outdoor Panels The outdoor panels are specifically designed for outdoor use and certified for numerous industries. They are extremely robust, readable in all lighting conditions, and safe to use.

"Convenience" for any use outdoors:

- Extreme application ranges from -30 °C to +60 °C at an elevation of 3,000 meters
- IP66-protected front panel with high UV resistance
- Glare-free daylight-readable display with automatic brightness control
- High vibration and shock resistance



Further versions available:



Find out more: siemens.com/comfort-outdoor

"The visualization fulfills all of our needs: colors, pop-up and slide-in windows. Everything works and looks great."

Jörg Koziol, Project Manager at Sesitec

The name Sesitec has become synonymous with the aquatic sports scene. The company has been developing water ski and wakeboard parks since 1992, both for amateur athletes as well as for professional tournaments. Over 320 installations have already been set up worldwide. Sesitec is considered the market leader within the segment.

The most important asset for these parks is the fun factor, not only for the visitors. The park operators also want to have fun operating the facilities. The control unit plays a pivotal role here. A large, clearly structured display is important, also that it is able to withstand harsh outdoor conditions, including heat, extreme lighting conditions, moisture, vibrations and, particularly during the summer, hand lotion!

In the end, an HMI Comfort Outdoor Panel was selected, which proved to be a perfect fit. No matter the sun's angle or intensity: The operator always has a good view of everything on the bright, contrasting display. With the appropriate engineering, additional processes such as the cross-examination of tickets can also be integrated into the visualization. As a result, the overall operation has become more customer-friendly and transparent. That also means: more attention for each individual customer.



Find out more: siemens.com/hmi-video-turncable



SIMATIC Advanced HMI

Efficient realization of even the most demanding and complex HMI tasks

SIMATIC Industry Panel PCs

The most complex visualization and control tasks can be realized centrally on the machine with extremely compact industrial panel PCs. From embedded to the high-end industrial PCs, you can find optimum solution in our portfolio – to meet the many requirements of your automation system.

Greater emphasis on individuality:

- Brilliant widescreen displays from 7" to 22" with innovative single- or multi-touch technology
- High-performance processors and fast, robust mass storage (SSD, CFast)
- A variety of interfaces and configurations
- High quality and serviceability

SIMATIC IFP and SIMATIC ITC

Siemens has two innovative options for distributed control concepts. SIMATIC industrial monitors and thin clients are used as desktop devices for control centers, as built-in devices for operator panels or as PC-based visualization and control solutions in which the control unit is operated separately.

Much more than just an industrial monitor!

- Brilliant widescreen displays from 12" to 22" with single- (ITC) or multi-touch technology (IFP) and fast response times
- For installation or support arm / pedestal mounting (IP65)
- For the industrial 24-hour use
- Detached placement via DisplayPort / DVI, USB or Ethernet (ITC)

Your advantages at a glance

- Processing large amounts of data quickly
- Flexible configuration and expansion
- High data security and system availability in continuous operation

Find out more: siemens.com/simatic-ipc

Your advantages at a glance

- High system availability ensured
- Universal application: 15m / 30m / unlimited
 Very user-friendly with gesture and multi-touch
- operation

Find out more: siemens.com/simatic-ifp and siemens.com/simatic-itc



Devices for special requirements

IP65

SIMATIC PRO – for all-round protection The HMI PROtected system allows you to specifically configure all-round, IP65protected HMI devices for your individual applications and machines. Selecting the appropriate HMI device in the necessary

performance class and size, configurating needed expansions and installing the customized product directly on the machine is extremely easy.

Advantages at a glance

- Continuously scalable for performance class and size
- Individually configurable expansions and installation
- Attractive operator control solutions, winner of the IF Design Award 2017

Find out more: siemens.com/simatic-hmi-pro



INOX – for hygienic production These tested stainless steel devices offer safety and cleanliness for hygienic applications in the field of pharmaceuticals, fine chemicals and the food and beverages industry. Their smooth, splinter-proof

surface with degree of protection IP66K is easy to clean and liquids run off quickly.



EX – for genuinely hard cases The HMI devices for hazardous areas can be used in zones 1/21 and 2/22 without implementing special measures, such as costly enclosures or additional certifications. This also applies to the chemical,

oil/gas or shipbuilding industries.

Find out more: siemens.com/inox-hmi-devices siemens.com/simatic-hmi-ex

"The user-friendliness of our machines is an important factor for our customers. It's an area where we can now score even more points."

Stefan Müller, Hans Weber Maschinenfabrik GmbH

The Hans Weber Maschinenfabrik GmbH located in Kronach, Germany has been in business for over 100 years. The company has always been a manufacturer of automatic grinding machines, both for metals as well as for wood. Its industrial wood-processing machines can be found in the most complex areas of application.

To maintain a decisive advantage over other competitors, the company particularly focuses its efforts on the quality and efficiency of its products. This is achieved through the use of innovative technologies such as contact-free workpiece detection and the proprietary CBF sanding technology.

The company not only stresses that the sanding results be perfect, but also the workmanship of the machines themselves. The more superior the quality of the product, the more important the design of the machines becomes. These days, that includes intuitive touch screen control. For its WEBER i-Touch control concept, a SIMATIC HMI PRO Comfort Panel was therefore chosen.

The sophisticated design underscores the quality workmanship of the machine components. Combined with a matching extension unit, it greatly simplifies the work at the machine. More than ever before, the machine has become a showcase for the client.



Find out more: siemens.com/hmi-video-weber

Did you know?

Wherever your specific needs are not fully met by our standard equipment, Customized Automation provides the perfect solution. For example, we offer custom front panels that are available in a few days, even in small quantities.

Find out more: iemens.com/customized-automation

Global service of machines and plants

Smart remote control and monitoring With the SIMATIC WinCC Sm@rtClient app (for Android and iOS), you get mobile remote operating and monitoring on your smartphone or tablet. You are thus informed at all times and can react accordingly even when you are not on-site. This innovative, web-based solution is also possible overarching SCADA applications with WinCC Professional.

+ Global access + Travel cost savings + Fast troubleshooting Maintenance / Service Machine builder Customer

Find out more: siemens.com/wincc-smart-client

Innovation in design and operation glass front with multi-touch

The Industrial Flat Panels and some Panel PCs from Siemens support fast operation by means of intuitive gestures. This makes your visualization solutions become even more innovative and efficient.



More touch with multi-touch:

- Projected capacitive touch technology with simultaneous detection of 5 fingers
- Automatic detection of inadvertent contacts, e.g. with palm, drops, dirt etc.
- Anti-reflective glass front, scratch-resistant and chemical resistant
- Contrasting and sharp image display
- Approvals for various industries (e.g. shipbuilding or hazardous areas)

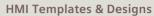
Find out more: siemens.com/hmi-multitouch

The system solution for optimizing production PC-based SIMATIC HMI/SCADA systems and SIMATIC industrial PCs form a high-performance and reliable platform for the acquisition, evaluation and visualization of data. The coordinated and certified package of hardware and software offers the highest quality in all areas.

Find out more:

The top 3 tools for your optimum HMI solution





designs!





It is usually the small things that make everyday life easier. For example, we offer: A stopwatch, calculator, calendar and many more such devices.



11

Simply drag and drop to create unique user interface – with perfect usability and modifiable



Remote access



Easy maintenance and service at all times – even from remote locations. And all this with access protection!





0

Engineered with TIA Portal

Machine-level visualization with SIMATIC HMI

1 11

Technical specifications

siemens.com/hmi

Technology overview

SIMATIC Basic HMI: inexpensive realization of simple HMI tasks

SIMATIC HMI Basic Panels 2nd Generation 2nd Generation 2nd Generation

**

SIMATIC HMI Key Panels



2nd Generation





Devices for special requirements			KP8 PN	KP8F PN	KP32F PN		KTP400 Basic	KTP700 Basic DP KTP700 Basic	KTP900 Basic	KTP1200 Basic DP KTP1200 Basic	KP300 Basic mono PN KP400 Basic color PN
Outdoor – for the outdoor area	a	Type of operation				Type of operation	4" Touch + Key	7" Touch + Key	9" Touch + Key	12" Touch + Key	3.6" Key 4" Key
HMI pa	mely robust anels with	Function keys (programmable)	8 8 32			Display	Widescreen TFT, 65k colors, LED backlighting			FSTN-LCD Black&White Widescreen TFT	
outdoo	or area	Output type				Size (in inches)	4.3"	7"	9"	12.1"	3.6" 4.3"
	imerous	LED color modes	5 (green, red, yellow, blue,	white)		Resolution (W x H in pixels)	480 x 272	800 x 480	800 x 480	1,280 x 800	240 x 80 480 x 272
muusu		Typical service life				MTBF ⁵⁾ backlighting	20,000	20,000	20,000	20,000	50,000
siemens.com/comfort-outdoor		Short-stroke keys (in number of switching cycles)	1,500,000			(in h) Front dimensions (in mm)	141 x 116	214 x 158	267 x 182	330 x 245	165 x 97 150 x 186
PRO –		Light-emitting diodes (ON period in %)	100%			Operator controls	Touch screen and tactile keys	Touch screen and tactile keys	Touch screen and tactile keys	Touch screen and tactile keys	Tactile keys
for all-round protect	tion	Interfaces				Function keys (programmable) /	4/-	8/-	8/-	10/-	10/*
	und IP65	Digital inputs / outputs 1)	8	8	16	system keys	4/-	01-	01-	107-	10/• 8/•
	cted devices / sure type	Fail-safe inputs SIL 2/SIL 3	-1-	1/2	2/4	Usable memory					
4X/12	for flexible	PROFINET with integrated switch	2	2	2	User memory	10 MB	10 MB	10 MB	10 MB	1 MB
suppor	ting on the ort arm or	Functionality				Memory for options / recipes 4)	−/256 KB	-/256 KB	−/256 KB	−/256 KB	-/40 KB
stand.		Push button and lamp test	•			Alarm buffer				•	•
siemens.com/ip65-hm	mi-devices	Degree of protection				Interfaces					
		Front / rear	IP65/IP20			Serial/MPI/PROFIBUS DP/	-1-1-1•	• 3) / • / • / -	-1-1-1•	• 3) / • / • / -	-/-/-/•
		Connection to PLC				PROFINET (Ethernet)		-/-/•		-/-/•	
INOX – for hygienic product	tion	SIMATIC S7, WinAC	S7-1200	\$7-1200 ²⁾		USB host / USB device	1/-	1 / -	1/-	1/-	-
Certifie			S7-1500 S7-1500 ²⁾			Slot for CF / Multimedia / SD	-1-1-	-1-1-	-1-1-	-/-/-	-/-/-
stainle	ess steel	S7-300 S7-400				Functionality (when configured with Wir		4 000/22	4 000/22	4 000/22	202/22
for safe	es (IP66K) fety and liness in the	SIMATIC S5	•	3, 100 (1)		Signaling system (number of messages / message classes)	1,000/32	1,000/32	1,000/32	1,000/32	200/32
	nic area.	SINUMERIK	•			Process pictures	250	250	250	250	50
		SIMOTION	•			Tags	800	800	800	800	250 500
siemens.com/inox-hm	mi-devices	Engineering software				Vector graphics	•	•	•	•	•
		Configuration	STEP 7 V5.5 or STEP 7 Basi	ic V11 and higher or third-pa	arty systems (GSD, GSD-ML)	Bar charts / trend diagrams	• / f(t)	• / f(t)	• / f(t)	• / f(t)	• / f(t)
		Ambient conditions				Faceplates	-	-	-	-	-
SIPLUS – the standa xtremextreme cond		Mounting position	Portrait or landscape for	rmat		Recipes	50	50	50	50	5
	ally hard-	51				Archiving / Visual Basic scripts	•/-	• /	• /	• /	-1-
ened v	versions for	Max. permissible angle of inclination without forced ventilation (in °)	+/-30		PG functions Connection to PLC	-	-	-	-	-	
	ised opera- reliability		<90			SIMATIC S7/SIMATIC WinAC	•/•	• •	•/•	• •	• / •
([®]) under	extreme	Max. relative humidity (in %)				SINUMERIK/SIMOTION	• 6) / •	• 6) / •	• 6) / •	• 6) / •	-/-
conditi	tions.	Temperature									
siemens.com/siplus-e	avtrama	Operation (vertical installation) in °C	0+55	0 +55	0 +55	Allen Bradley/Mitsubishi	• / •	• / •	• / •	• / •	• / • • / -
siemens.com/sipius-extrem	cxtreme	Operation (max. angle of inclination) in °C	0+45	0+45	0+45	Modicon / Omron	•/-	•/• •/-	•/-	•/• •/-	• /
EX – for genuinely h	hard cases					Engineering software					
		DimensionsEnclosure front (W x H in mm)98 x 155	98 x 155 295 x	295 x 155	Configuration	WinCC Basic V13 or higher	WinCC Basic V13 or higher	WinCC Basic V13 or higher	WinCC Basic V13 or higher	WinCC Basic V11 or higher	
can be use directly in hazardous	e used			233 × 133	Options, application	inglier	inglici	inglici	ingrici		
	rdous areas				Sm@rtServer/Audit/Logon	• (V14 or higher) / – / –	• (V14 or higher) / – / -	• (V14 or higher) / - / -	• (V14 or higher) / – / –	-/-/-	
	(zone 2/22). ⁸⁾	Installation cutout / device depth			275 x 135/39	OPC-Server / HTML-Browser	-/•	-/•	-/•	-/•	-/-
		(W x H / D in mm)				Article No.*)	6AV2123-2DB03-0AX0	6AV2123-2GA03-0AX0 6AV2123-2GB03-0AX0	6AV2123-2JB03-0AX0	6AV2123-2MA03-0AX0 6AV2123-2MB03-0AX0	6AV6647-0AH11-3AX0
siemens.com/simatic-	-hmi-ex	Article No.*)	6AV3688-3AY36-0AX0	6AV3688-3AF37-0AX0	6AV3688-3EH47-0AX0	¹⁾ Freely configurable ²⁾ F-Safety, if support	orted by CPUs ³⁾ RS232		ated Flash, expandable via		

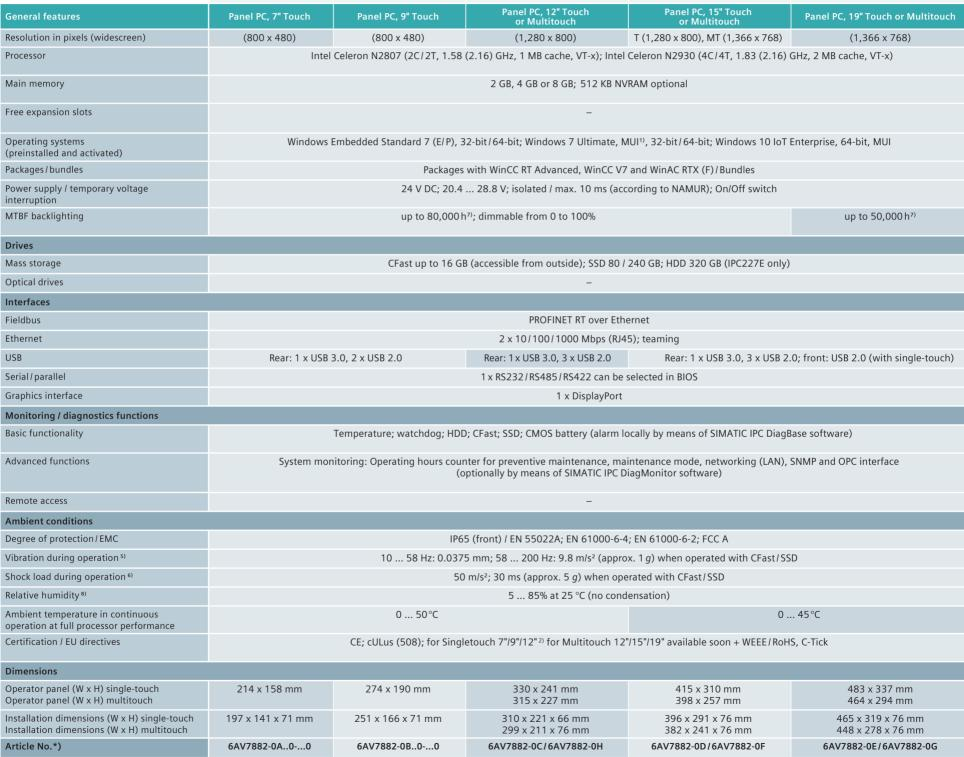
*) You can find current ordering data and terms and conditions of sales and delivery in the Catalog ST 80/ST PC and on the Internet at www.siemens.com/industrymall

Proof Proof <			SIMATIC A	dvanced HMI, Panel	-based: implement c	omplex HMI tasks	with a high level of	user convenier	nce		
Sin				SIMATIC HMI Com	fort Panels			SIMA	TIC HMI Mobile P	Panels	
Image and the set of th	223			the second se	 € 1965 ★ # ▲ 	<u>ک</u>		2 nd Generation	2 nd Generation	2 nd Generation	
Definition Probability		01	the second se	INOX *** ***	2000 PDW ==				-	.	
<table-container> Partner <</table-container>	KTP400 Comfort KP400 Comfort	TP700 Comfort KP700 Comfort			TP1500 Comfort ⁷⁾ KP1500 Comfort	TP1900 Comfort	TP2200 Comfort	KTP400F Mobile	KTP700 Mobile KTP700F Mobile	KTP900 Mobile KTP900F Mobile	
Image: Problem Image:	4" Touch + Kev	7" Touch	9" Touch	12" Touch	15" Touch	19" Touch	22" Touch	4" Touch + Key		9" Touch + Key	Type of operation
Address<	4 кеу	7 кеу	-					Widescreen TF	T, 16 million colors, L	ED backlighting	Display
Address<											
Math 	4.3"	7"	9"	12.1"	15.4"	18.5"	21.5"	4.3"	7"	9"	Size (in inches)
<table-container> ADM ADM<td>480 x 272</td><td>800 x 480</td><td>800 x 480</td><td>1,280 x 800</td><td>1,280 x 800</td><td>1,366 x 768</td><td>1,920 x 1.080</td><td>480 x 272</td><td>800 x 480</td><td>800 x 480</td><td></td></table-container>	480 x 272	800 x 480	800 x 480	1,280 x 800	1,280 x 800	1,366 x 768	1,920 x 1.080	480 x 272	800 x 480	800 x 480	
<table-container>94.24194.24294.24394.2</table-container>	80,000	80,000	80,000	80,000	80,000	50,000	30,000	50,000	50,000	50,000	MTBF 5) back-
Markangen <	140 x 116	214 x 158	274 x 190	330 x 241	415 x 310	483 x 337	560 x 380	194 x 166		307 x 201	
Ideal Part Part Part Part Part Part Part Part						Touch screen	Touch screen	Touch screen			Operator controls
8 (a) M. 20 9 (a) (b) (b) (b) (b) (b) (b) (b) (b) (b) (b	tactile keys	tactile keys		tactile keys		Touch screen	Touch screen				
4141 1141 1241 <t< td=""><td></td><td></td><td></td><td></td><td></td><td>-1-</td><td>-/-</td><td>4 (with LED)/-</td><td>8 (with LED)/-</td><td>10 (with LED)/-</td><td>system keys</td></t<>						-1-	-/-	4 (with LED)/-	8 (with LED)/-	10 (with LED)/-	system keys
4h8132112h824812h824824h848824h8488<	4.145	42.140	42.140	42.140	24.140	24.140	24.140	4.145	42.145	42.145	
no.no											
NormalNorma	4 MB/312 KB	IZ MB/Z MB	IZ MB/Z MB	IZ MB/Z MB	24 MB/4 MB	24 MB/4 MB	24 MB/4 MB	4 MB/312 KB	IZ WB/Z WB	I Z IVIB / Z IVIB	
	•	•	•	•	•	•	•	•	•	•	
Interpresent 110 <th< td=""><td></td><td></td><td></td><td>2) / / /2</td><td>214 4 42</td><td>214 4 42</td><td></td><td></td><td></td><td></td><td></td></th<>				2) / / /2	214 4 42	214 4 42					
Index <th< td=""><td>• 3) / • / • /]</td><td></td><td></td><td></td><td></td><td>• 3) • • 3</td><td></td><td></td><td></td><td></td><td></td></th<>	• 3) / • / • /]					• 3) • • 3					
Constraint of the constraint of											
2003260032	-/•/•	-/•/•	-/•/•	-/•/•	-/•/•	-/•/•	-/•/•	-/•/•	-/•/•		
Index Index <th< td=""><td>2 000/22</td><td>4 000/22</td><td>4 000/22</td><td>4 000/22</td><td>6 000 / 22</td><td>6 000/22</td><td>6 000/22</td><td>2 000/22</td><td>4 000/22</td><td></td><td>-</td></th<>	2 000/22	4 000/22	4 000/22	4 000/22	6 000 / 22	6 000/22	6 000/22	2 000/22	4 000/22		-
1\begin{timescale}{1}2\begin{timescale}{1						0,000752	0,000752				
And <br< td=""><td>500</td><td></td><td></td><td></td><td></td><td></td><td></td><td></td><td></td><td></td><td>•</td></br<>	500										•
· f(h)(x)· f(h)(x)	1,024	2,048	2,048	2,048	4,096	4,096	4,096	1,024	2,048	2,048	Tags
· · · · · · · · · · · · · · · · · · ·	•	•	•	•	•	•	•	•	•	•	Vector graphics
100300300300500500500500100300300Reips44 <td>•/f(t), f(x)</td> <td>• / f(t), f(x)</td> <td>Bar charts / trend diagrams</td>	•/f(t), f(x)	• / f(t), f(x)	• / f(t), f(x)	• / f(t), f(x)	• / f(t), f(x)	• / f(t), f(x)	• / f(t), f(x)	• / f(t), f(x)	• / f(t), f(x)	• / f(t), f(x)	Bar charts / trend diagrams
•i.e.·i.e.	•	•				•	•	•	•		
STATUS / CONTROL, diagnostics viewerPerformance of the second of	100										
Or and the second of the secon	• / •	• / •	• / •			• / •	•/•				
· · · · · · · · · · · · · · · · · · ·				STATUS / CONTROL, diag	nostics viewer						
'\'<'\'<'\'<'\'<'\'<'\'<'\'<'\''\''\'<'\'<'\'<'\'<'\'	• / •	•/•	•/•	•/•	•/•	•/•	•/•	•/•	•/•	•/•	
Index (1)Index<	• •										
·/•·/•·/•·/•Image: Constraint of the state o	• / •	• / •	• / •	• / •	•/•	• / •	•/•	•/•	• / •	•/•	Allen Bradley / Mitsubishi
Image: Construct of the series of the seri	• •		• / •		•/•	• / •	•/•	•/•	•/•	•/•	Modicon / Omron
WinCC Comfort V11 or higherWinCC Comfort V11 or higherWinCC Comfort V11 or higherWinCC Comfort V14 SP1 or higherWinCC Comfort V13 SP1 or higherWinCC Comfort V13<											Engineering software
1/11/21/	WinCC Comfort V11 or higher										
·/···/··											Options, application
6AV2124-0C01-0AX0 6AV2124-1CC01-0AX06AV2124-0JC01-0AX0 6AV2124-1JC01-0AX06AV2124-0MC01-0AX0 6AV2124-1MC01-0AX06AV2124-0QC02-0AX1 	• • •					• • •	• • •	• / • / •			Sm@rtServer/Audit/Logon
6AV2124-1DC01-0AX0 6AV2124-1GC01-0AX0 6AV2124-1JC01-0AX0 6AV2124-1QC02-0AX1 6AV2125-2GB23-0AX0 6AV2125-2JB23-0AX0 6AV2125-2JB23-0AX0	• / •	• / •	• / •	• / •	•/•	•/•	• / •				
						6AV2124-0UC02-0AX1	6AV2124-0XC02-0AX1	6AV2125-2DB23-0AX0	6AV2125-2GB03-0AX0 6AV2125-2GB23-0AX0	6AV2125-2JB03-0AX0 6AV2125-2JB23-0AX0	Article No.*)
And the second of a second of a second of a second of the						antity structures as for TP1200	⁸⁾ Panel PC EX and ThinClient EX for	Zone 1/21			

Technology overview

SIMATIC IPC277E





¹⁾MUI (multi-language user interface); 5 languages (ENG, GER, FR, SP, IT) ²⁾GL, LRS, BV, DNV, ABS, Class NK

³⁾ Optionally with daylight display ⁴⁾ P

⁴⁾ Panel PC only ⁵⁾ Tested according to: IEC 60068-2-6

⁶⁾ Tested according to: IEC

SIMATIC	Advanced HMI, PC-based: eff	icient realization of even the most dem	anding and complex HMI tasks					
	SIMATIC Panel PCs							
SIMATIC IPC377E	SIMATIC IPC477E							
	IP65	IP65	IP65					
Panel PC, 12", 15" or 19" Touch	Panel PC, 15" Touch or Multitouch	Panel PC, 19" Touch or Multitouch	Panel PC, 22" Touch or Multitouch					
12" (1,280 x 800); 15" and 19" (1,366 x 768) Intel Celeron Quad Core N3160 (4C / 4T, 1.6 GHz,		(1,366 x 768) 2 MB cache); Intel Core i3 6102E (2C / 4T, 1.90 GHz, 3 MB cac						
up to 2.24 GHz, 2 MB cache) 4 GB DDR3L-1600 (up to 8 GB supported)	6 MB cache); Intel Xeon Processor E3-1505L v5 (4C / 8T, 2.0 (2.8) GHz, 8 MB cache) 4 GB, 8 GB or 16 GB; 512 KByte NVRAM optional							
1 x mPCle (half-size); mounting location for 1 x mSATA (full-size)		up to 1 x PCle card (optional); (1 x PCle x 4); max. 6 V						
Windows 7 Ultimate (64-bit) MUI ¹⁾	Windows Embedded St	andard 7 (E / P), 32-bit / 64-bit; Windows 7 Ultimate, MUI ¹⁾ , 64	4-bit; Windows 10 IoT Enterprise					
Packages with WinCC V7; WinCC RT Advanced	Packages with V	VinCC RT V7, WinCC RT Professional, WinCC RT Advanced, SIM	ATIC Software Controller					
24 V DC, 20.4 V 28.8 V/max. 10 ms	24 V DC, 19.2 28.8	3 V; isolated / max. 20 ms (according to NAMUR); or 100–240	V AC, 50/60 Hz; on-off switch					
up to 50,000 h; dimmable from 0 to 100%	up to 80,000 h ⁷⁾ ; dimmable from 0 to 100%	up to 50,000 h^{7} ; dimmable from 0 to 100%	up to 30,000 h^{7} ; dimmable from 0 to 100%					
	CT							
HDD 500 GB	CFast up to 30 GB (accessible from outside); SSD 80/240/480 GB; HDD 320 GB can be connected by means of ext. drive via USB							
		can be connected by means of ext. drive via 05b						
-		PROFINET RT over Ethernet						
2 x 10 / 100 / 1000 Mbps (RJ45); teaming capability		3 x 10 / 100 / 1000 Mbps (RJ45); teaming capability						
2 x USB 3.0; 2 x USB 2.0		Rear: 4 x USB 3.0; front: 1 x USB 3.0 (for single-touch	n)					
2 x RS232; 2 x RS232/485/422 selectable in BIOS		2 x RS232 / RS485 / RS422 can be selected in BIOS, optic	onal					
1 x DisplayPort, 1 x VGA		2 x DisplayPort						
Front LEDs for POWER and HDD	Temperature; watchdo	g; HDD; CFast; SSD; CMOS battery (alarm locally by means of	SIMATIC IPC DiagBase software)					
-	System monitoring: Operating hours counter for preventive maintenance, maintenance mode, networking (LAN), SNMP and OPC interface (optionally by means of SIMATIC IPC DiagMonitor software)							
-	Remote access over Intel AMT for Core i7 and over SIMATIC IPC Remote Manager							
IP65 front, IP40 rear / protection class I acc. to IEC 61140	IP65 (front) according to IEC 60529 / EN 61000-6-4; CISPR220 Class B; FCC Class A; IP20 (rear)							
0.5 g, for wall mounting with HDD	5 9 Hz: 3.5 mm; 9 500 Hz: 9.8 m/s ² (approx. 1 g) when operated with CFast/SSD							
1 g, with HDD	50 m/s ² ; 30 ms (approx. 5 g) when operated with CFast/SSD up to 85% at 30 °C (no condensation)							
5 85% at 30 °C (no condensation)								
0 40 °C (with HDD)	0 50 °C 0 45 °C CE; cULus (508); WEEE / RoHS; C-Tick							
CE; cULus (UL 60950); KCC; EAC; FCC; BSMI (available soon)								
12" (320 x 226 mm)/15" (416.5 x 298 mm)/	415 x 310 mm	483 x 337 mm	560 x 380 mm					
19" (483 x 337 mm) 12" (302 x 208 x 89 mm)/15" (388 x 240 x 89 mm)/	398 x 257 mm 395 x 290 x 83 mm	464 x 294 mm 464 x 318 x 83 mm	529 x 331 mm 542 x 360 x 83 mm					
19" (455 x 279 x 89 mm)	382 x 241 x 83 mm	448 x 278 x 83 mm	513 x 315 x 83 mm					
6AV7230-0.A20BA0 C 60068-2-27, IEC 60068-2-2 ⁷⁾ with 24h continuous operation; dep	6AV7241B / 6AV7241J	6AV7241D / 6AV7241K ⁸⁾ Tested according to IEC 60068-2-78, IEC 60068-2-30, IEC 60068-2	6AV7241E / 6AV7241L -56 ⁹⁾ According to EN 60068-2-6 and DNV Shipbuilding Ap					
	and a competence							





		SIMATIC Industrial Monitors and Thin Clients					
SIMATIC IPC677D			SIMATIC Industrial Thin Client		strial Flat Panel		
				IP65	INOX IP65		
Panel PC, 15", 19" or 22" Touch or Multitouch	General features	General features	12" Touch; 15", 19", 22" Touch/Multitouch	12" Touch, 15" Touch or Multitouch	19" and 22" Touch or Multitouch		
15" Touch: 1,280 x 800; 15" Multitouch: 1,366 x 768; 19": 1,366 x 768; 22": 1,920 x 1.080	Resolution in pixels (widescreen)	Resolution in pixels (widescreen)	12" Touch (1,280 x 800)	12" Touch (1,280 x 800)	19" Touch (1,366 x 768)		
Intel Xeon E3-1268L v3 (4C/8T; 2.3 (3.3) GHz; 8 MB cache; VT-d; AMT 9.0); Core i3-4330TE (2C/4T; 2.4 GHz; 4 MB cache; VT-x); Celeron G1820TE (2C/2T; 2.2 GHz; 2 MB cache)	Processor		15" Touch/MT (1,280 x 800/1,366 x 768) 19" Touch and MT (1,366 x 768) 22" Touch and MT (1,920 x 1,080)	15" Touch (1,280 x 800) 15" Multitouch (1,920 x 1,080)	19" Multitouch (1,920 x 1,080) 22" Touch (1,920 x 1,080) 22" Multitouch (1,920 x 1,080)		
From 2 GB DDR3-1600 SDRAM; 2 x DIMM; configurable up to 16 GB; ECC optional; non-volatile memory: NVRAM 2 MB optional	Main memory	Max. distance to PC	Unlimited over Ethernet	12" Standard: 5 m	Standard: 5 m		
2 x Divini, configurable up to 16 GB, ECC optional, forf-volatile memory. NVRAM 2 MB optional 2 x PCI (240 mm) or 1 x PCIe x 16 (185 mm), 1 x PCI (185 mm) or 1 x PCIe x 16 (185 mm), 1 x PCIe x 4 (185 mm)	Free expansion slots			15" Standard: 5 m Extended: 30 m	Extended: 30 m as Ethernet monitor: unlimited		
Windows 7 Ultimate (32/64 Bit) MUI ¹ ; Windows 10 IoT Enterprise (64-bit) MUI; Windows Embedded Standard 7 P (32 Bit); released for S7-1500 Software Controller, suited for Linux	Operating systems (preinstalled and activated)	Processor	Intel Celeron (1.2 GHz)	-			
Packages with WinCC V7; WinCC RT Advanced; WinCC RT Professional and WinAC RTX (F)	Packages / bundles	Operating system	Closed Linux / VNC; SINUMERIK; WinCC-OA; web browser; JAVA; Cl- TRIX Client	_	-		
AC: 100–240 V; 50–60 Hz / max. 20 ms (according to NAMUR); 24 V DC: 20.4 28.8 V	Power supply / temporary voltage interruption	(preinstalled and activated) / supported protocols					
up to 50,000 h	MTBF backlighting	Power supply / max. power consumption	12": DC 24 V / approx. 28 W 15": DC 24 V / approx. 36 W 19": DC 24 V / approx. 32 W 22": DC 24 V / approx. 53 W	24 V DC; 19.2 28.8 V, approx. 40 W; 100–240 V AC, 50 / 60 Hz optional	24 V DC; 19.2 28.8 V, approx. 40 W; 100–240 V AC, 50 / 60 Hz optional		
	Drives						
Internal installation: 250 GB 3.5" or 500 GB 3.5"; SSD 240 GB plus optional HDD 320 GB RAID1: 2 x 320 GB 2.5"	Mass storage	MTBF background lighting	up to 50,000 h ²); dimmable from 0 to 100%	12" up to 50,000 h ⁷); dimmable from 10 to 100%; 15" up to 80,000 h ⁷); dimmable from 0 to 100%	bis zu 80.000 h 7 ; dimmbar from 0 bis 100 %		
DVD ± R/RW/-DL/-RAM	Optical drives				, 1		
	Interfaces			dimmable from 0 to 100%			
1 x 12 Mbps (isolated; CP 5622) optional	Fieldbus	Interfaces Fieldbus/Ethernet	1 x 10/100/1000 Mbps (RJ45)				
2 x Intel: 10/100/1000 Mbps (RJ45); teaming; 1 x Intel: 10/100/1000 Mbps for PROFINET IRT variant	Ethernet				_		
4 x USB 3.0; 1 x USB 3.0 on front (with single-touch)	USB	USB	Rear: 2 x USB 2.0 / for Multitouch 4 x USB 2.0	For Extended version: 2 x USB 2.0 (rear)	For Extended version: 2 x USB 2.0 (rear)		
1 x COM1	Serial / parallel	Graphics interface	_	1 x DVI-D; 1 x DisplayPort (partially	1 x DVI-D; 1 x DisplayPort		
1 x DVI-D/1 x DisplayPort	Graphics interface			1 Ethernet and 1 x DisplayPort)	(partially 1 Ethernet and 1 x DisplayPort)		
	Monitoring / diagnostics functions	Ambient conditions					
Temperature; fan; watchdog; HDD; RAID; SSD; CMOS battery (alarm locally by means of SIMATIC IPC DiagBase software) Temperature: fan: watchdog: hard disks (SMART)	Basic functionality Advanced functions	Degree of protection / EMC	IP65 (front); CE; EN 61000-6-4	IP65 (front); CE; EN 61000-6-4; EN 61000-6-2			
System/Ethernet monitoring; operating hours counter; communication over Ethernet; SNMP and OPC interface (optionally by means of SIMATIC IPC DiagMonitor software)	Auvanceu functions	Vibration during operation 5)	10 58 Hz: 0.0375 mm; 58 200 Hz: 9.8 m/s² (1 <i>g</i>)	10 58 Hz: 0.0375 mm; 58 200 Hz: 9.8 m/s² (1 g)			
Remote access over Intel Active Management Technology (iAMT) 9.0 and SIMATIC IPC Remote Manager	Remote access	Shock load during operation 6)	50 m/s² (5 g); 30 ms	150 m/s² (approx. 15 <i>g</i>); 11 ms			
	Ambient conditions	Relative humidity ⁸⁾	5 85% at 25 °C (no condensation)	95% at 25 °C (n	condensation)		
IP65 front; IP20 elsewhere	Degree of protection/EMC	notative numbers		55% dt 25 C (II	contendationy		
10 58 Hz: 0.075 mm; 58 500 Hz; 9.8 m/s² (approx. 1 <i>g</i>)	Vibration during operation ⁵)	Ambient temperature during continuous operation	0 50 ℃ (12"/15") 0 45 ℃ (19"/22")	0 50 °C (partially up to 45 °C)	0 50 °C (partially up to 45 °C)		
50 m/s ² ; 30 ms (approx. 5 g)	Shock load during operation 6)	Certification /	CE; cULus; C-Tick; KCC; FM	CE: ellius / ellius Hazardous	ocation: partially or optional:		
5 80% at 25 °C (no condensation)	Relative humidity ⁸⁾	EU directives	CE; cULus; C-Tick; KCC; FM CE; cULus / cULus Hazardous Locat ATEX, RCM, marine				
5 45 °C (maximum configuration)	Ambient temperature in continuous operation at full processor performance	Dimensions					
IEC/EN/DIN EN 60950-1; CE for industrial sector; cULus according to UL 508	Certification / EU directives	Operator panel (W x H) Single-touch (ST) Multitouch (MT)	12": 330 x 241 mm 15": 415 x 310 mm (ST)/398 x 257 mm (MT) 19": 483 x 337 mm (ST)/464 x 294 mm (MT)	12": 330 x 241 mm (ST) 15": 416 x 298 mm (ST) 15": 398 x 257 mm (MT)	19": 483 x 337 mm (ST) 19": 464 x 294 mm (MT) 22": 560 x 380 mm (ST) 22": 529 x 331 mm (MT)		
	Dimensions	Multitouch (MT)	22": 560 x 380 mm (ST)/529 x 331 mm (MT)		22": 529 x 331 mm (MT)		
15" Touch: 415 x 310 mm; 15" Multitouch: 416 x 298 mm; 19": 483 x 337 mm; 22": 560 x 380 mm 15" Touch: 395 x 290 x 112 mm; 15" Multitouch: 398 x 279 x 112 mm;	Operator panel (W x H) Installation dimensions (W x H x D)	Installation dimensions (W x H x D) Single-touch (ST) Multitouch (MT)	12": 310 x 221 x 82 mm 15": 396 x 291 x 75 mm (ST) / 382 x 241 x 75 mm (MT) 19": 465 x 319 x 75 mm (ST) / 448 x 278 x 75 mm (MT)	15": 382 x 241 x 63 mm (MT)	19": 465 x 319 x 63 mm (ST) 19": 448 x 278 x 63 mm (MT) 22": 542 x 362 x 63 mm (ST) 22": 513 x 315 x 63 mm (MT)		
19": 464 x 318 x 112 mm; 22": 541 x 361 x 112 mm			22": 542x362x75 mm (ST)/513x315x75 mm (MT)				
6AV7260-	Article No.*)	Article No.*)	6AV6646-1A0AX0	6AV7466-1T; 6AV7863-2T/-2M	6AV7863-3T/-3M; -4T/-4M		
proval Vibration Class A ¹⁰⁾ in heating mode			PROtected, INOX and Ex devices see: siemens.com/special-hi	mi-devices			